





Clinical



Therapy Couch Range



Sterling Couch Range



Home Care Bed Range



Replacement Mattress Range



Seating









ISO 13485:2016 ISO 9001:2008 ISO 14001:2015

SEERS MEDICAL Ltd

Kenton Road, Debenham, Suffolk IP14 6LA, United Kingdom © Copyright SEERS Medical Ltd 2018

SEERSMEDICAL



Company Reg. № 6572698 VAT № 931596702

Printed in the United Kingdom



Tel +44 (0)1728 861 590 **Fax** +44 (0)1728 861 868

info@seersmedical.com www.seersmedical.com

Issue № 002 v4

Note¹: The illustrated fabric colours may vary slightly from actual fabric supplied. This occurs due to the four colour printing process. However every attempt has been made to make them as accurate as possible. Our Policy of continuous improvement means that we reserve the right to change and modify designs without prior notice. Note²: Measurements may vary +/- 2° or +/- 5mm due to manufacturing tolerances

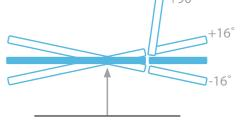


Patient Trolley Range

ER and A&E Patient Transport Trolleys







Height range 52cm to 85cm

Atlanta Transport Trolley









The Atlanta Transport Trolley is suitable for patient examination, treatment, recovery and transportation within a variety of acute healthcare departments. Easily manoeuvrable, the trolley features a 5th wheel steering system and centrally located foot pedals for controlling height adjustment, trendelenburg and reverse trendelenburg tilt. The backrest is fully adjustable to almost 90° with easily accessible release lever. A deluxe 100mm mattress with pressure reducing design and a safe working load of 250Kg is included as standard.



Minimum patient transfer height of 52cm



Trendelenburg tilt -16°



Backrest from 0° to 90°



Model

PT1402

Central wheel braking system with Ø200mm castors

5th wheel steering system with Ø125mm castor



Dual sided foot operating pedals



Integral storage for O₂ cylinder (up to size F) and patient belongings

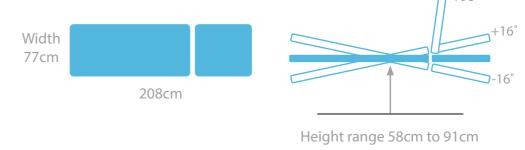


Integral storage for 2 hook IV pole



Gas Assisted Backrest Operation, release lever accessible from either side or top of backrest





Atlanta A&E Trolley











The Atlanta A&E Trolley has been designed for patient transport, examination, full X-Ray and resuscitation within a variety of acute healthcare departments. The trolley incorporates an easily accessible full length X-Ray cassette platform and has a 5th wheel for improved manoeuvrability. The dual sided foot pedals control height adjustment, trendelenburg and reverse trendelenburg tilt. The backrest is fully adjustable to almost 90° with easily accessible release lever. A deluxe 100mm mattress with pressure reducing design and a safe working load of 250Kg is included as standard.



The X-Ray cassette can be inserted and positioned from either side or end of the trolley decking



Fully indexed deck for X-Ray cassette positioning

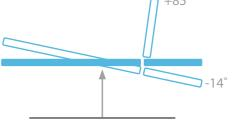


Model

Backrest from 0° to 90°







Height range 63cm to 95cm

Orlando A&E Trolley











The Orlando Accident and Emergency Trolley provides patient transportation, examination and X-Ray facilities within a variety of acute healthcare departments. The design is robust and provides reliability and product longevity. Easily manoeuvrable with large 200mm castors, the trolley features hydraulic height adjustment and trendelenburg tilt to -12°. There is a full length X-Ray deck with cassette access on both sides and at either end of the trolley. The backrest is fully adjustable to 85°. The trolley has chrome fold-down side support rails and has a safe working load of 240Kg. Additionally, there is a documents tray and storage basket for patient belongings on the base frame which can accommodate oxygen cylinders up to size F. The standard 100mm foam mattress supplied as standard has a safe working load of 150Kg. The trolley includes a telescopic IV pole with integral storage facility.



Trendelenburg tilt -12°



Adjustable backrest from 0° to 85°





PTX4200 Orlando A&E Trolley



7 position manual ratchet backrest adjustable from 0° to 85°



Release levers for trendelenburg tilt are accessible from both ends of the trolley



X-Ray cassette can be inserted and positioned from either side or both ends of the trolley decking



Integral storage facility for patient belongings and O₂ cylinder



AtlantaFlex[™] Mattress







The **Atlanta**Flex[™] pressure reducing trolley mattress has a safe working load of 250Kg, is X-Ray translucent and CPR compatible. The grip lock anti-slip base maintains the stability of the mattress on the trolley. Supplied with an

CPR compatible. The grip lock anti-slip base maintains the stability of the mattress on the trolley. Supplied with an anti-static, waterproof and vapour permeable cover, the **Atlanta**Flex™ mattress is supplied as standard with the Atlanta Patient Transport and A&E trolleys.

Model

PT1470

AtlantaFlex[™] mattress

Mattress Features

- 100mm pressure reducing design
- Safe working load of 250Kg
- X-Ray translucent
- CPR compatible
- 1 Year warranty
- 1890mm x 600mm x 100mm

Cover Properties

- Anti-static design
- Two way stretch
- Grip lock anti-slip base
- Welded zip and side seams
- Vapour permeable
- Water resistant
- Clear washing instructions
- Anti-microbial



Mattress care instructions



OrlandoFlex[™] Mattress







The **Orlando**Flex[™] pressure reducing trolley mattress has a safe working load of 150Kg, is X-Ray translucent and CPR compatible. The grip lock anti-slip base maintains the stability of the mattress on the trolley. Supplied with an anti-static, waterproof and vapour permeable cover, the **Orlando**Flex[™] mattress is supplied as standard with the Orlando trolleys.

Model

PT4270

OrlandoFlex[™] mattress

Mattress Features

- 100mm depth foam
- Safe working load of 150Kg
- X-Ray translucent
- CPR compatible
- 1 Year warranty
- 1890mm x 600mm x 100mm

SEERS MEDICAL

Mattress care instructions

Cover Properties

- Anti-static design
- Two way stretch
- Grip lock anti-slip base
- Welded zip and side seams
- Vapour permeable
- Water resistant
- Clear washing instructions
- Anti-microbial



8



Technical Features

Features	Atlanta Transport Trolley Model PT1402	Atlanta A&E Trolley Model PTX1403	Orlando A&E Trolley Model PTX4200
Height range	52cm to 85cm	58cm to 91cm	63cm to 95cm
Dual sided operating foot pedals	Yes	Yes	No
Full length X-Ray facility	No	Yes	Yes
Trendelenburg tilt	-16°	-16°	-14°
Reverse trendelenburg tilt	+16°	+16°	+14°
Dual powered gas strut assisted backrest	Horizontal 0° to 90°	Horizontal 0° to 90°	7 position adjustment from horizontal 0° to +85°
Safe working load	250Kg	250Kg	240Kg
IV pole	One IV pole included	One IV pole included	One IV pole included
Integral IV pole storage	Can accommodate up to 2 IV poles	Can accommodate up to 2 IV poles	Storage for 1 IV pole
Integral oxygen cylinder storage	Can accommodate up to size F O ₂ cylinders	Can accommodate up to size F O ₂ cylinders	Can accommodate up to size F O ₂ cylinders
Fold-down safety side rails	Yes	Yes	Yes
Anti-bacterial wipe-clean base cover	Yes	Yes	Yes
Integral storage facility for patient belongings	Yes	Yes	Standard integral basket (Centrally located)
Wheel braking system	Central Ø200mm castors	Central Ø200mm castors	Independent brake / release levers front and rear of the trolley
5 th wheel steering system	Yes, Ø125mm castor	Yes, Ø125mm castor	No 5 th wheel
Dimensions	77cm x 208cm	77cm x 208cm	82cm x 214cm
Push and pull transport handle	One included	One included	Integral at Head End & Removable at Foot End
Mattress	Atlanta Flex™	Atlanta Flex™	OrlandoFlex™ 150kg 100mm depth foam mattress supplied as standard

Optional Accessories

A range of optional accessories available for both Atlanta and Orlando trolleys. This selection further enhances our feature-rich trolleys.



PT1440 Monitor shelf



PT1410 Additional IV Pole



PT1405Paper roll holder

(Only compatible with PT1402 & PTX1403)



PT1460
DIN Rail Attachment for Ventilation Device
(Only compatible with PT1402 & PTX1403

10 11